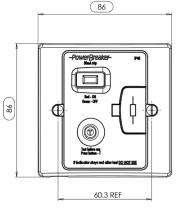
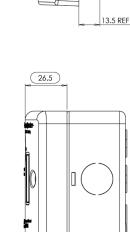
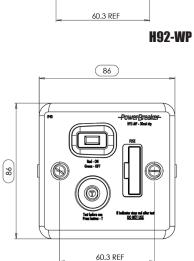
RCD Fused Connection Units - 30mA Passive

- Mechically latched (does not need resetting after a power loss) ÷
- ÷ Red & Green dual flag system to show power on/off
- ÷ **High intensity LED power on indicator**
- Cuts the power for added protection against electrocution ÷
- + **Fused for all fixed electrical appliances**





27.2











Ner Iossj			
<image/>			
Type BS 7288-20	16+A1:2022	H92-WP	H92-MP
		White	Metalclad
	Barcode	5012739646881	5012739646898
	Product Weight	195g	392g
3.5 REF	Product Dimensions	86 x 86 x 27.2mm	86 x 86 x 26.5mm
	Voltage	230V AC ~ 50Hz	
	Max Operating Current	13A (13A Inductive) IP40 30mA Less than 20mS (typical) Double Pole 6mm² max 250A 1500A Power Factor Range .93 to .98 Mechanical - No need to reset after Power Loss (Passive) Pulsating DC earth faults Upto 3 x 1.5mm² /3 x 2.5mm²	
	IP Rating		
	Rated Trip Current		
	Typical Trip Speed		
	RCD Contact Break		
	Terminal Capacity		
	Rated Short Circuit Breaking & Making Capacity		
	Rated Conditional Short-Circuit Current		
	Latching		
F	Responsive To		
	Terminal Capacities		
	Main Housing Material	Urea	Steel & Polycarbonate
	Cord Anchorage	Cable Dia: 4.6mm - 10.4mm Cable Size - 0.5mm ² to 1.5mm ² 3 Years	
	Guarantee		

Conforms To

-Power-Breaker-

BS 7288-2016+A1:2022, BS1363-4:2016+A1:2018