

Installation & Operating Instructions For Alfresco Up & Down Wall Light Part Nos: LEDAF20 Stainless Steel, LEDAF23 Copper & LEDAF25 Graphite

IMPORTANT

This product should be installed by a competent person and in accordance with the current IET Wiring Regulations.

If in doubt, consult a qualified electrician.















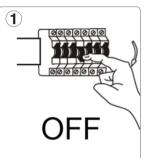


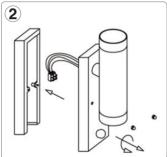


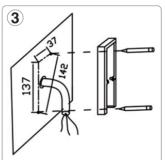


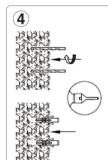


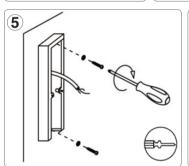
INSTALLATION

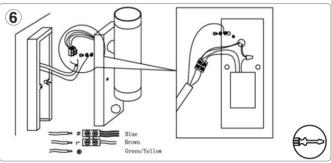


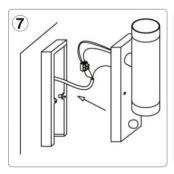


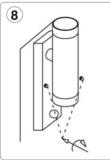


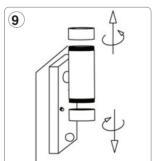


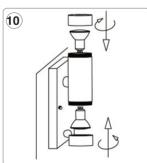


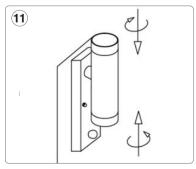


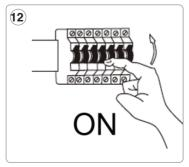




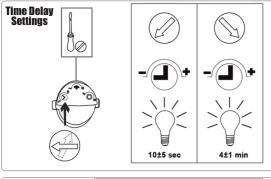


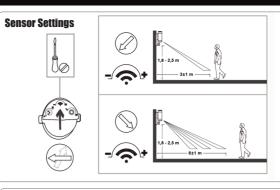


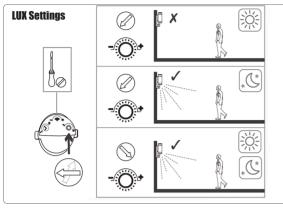


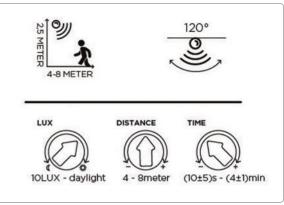


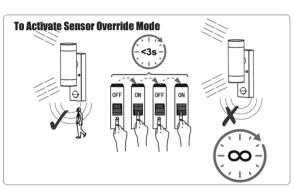
PIR OPERATION

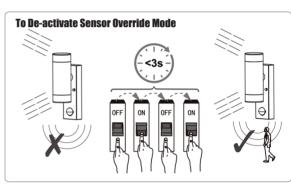




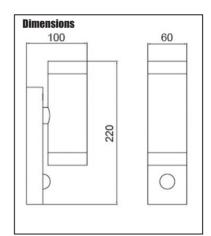








TECHNICAL INFORMATION	
Rated voltage:	230 - 240V AC ~ 50/60Hz
Wattage:	2 x 35W Max
IP Rating:	IP44
Lamp Type:	GU10
Class Type:	Class 1
Detection Distance:	4 - 8 Metres
Time Delay:	(10±5) Secs to (4±1) Min
Mount Height:	2.5 Metres
Housing:	Stainless Steel body & clear glass diffuser
Conforms To:	BS EN 60598-1



GUARANTEE
Your GreenBrook Alfresco Fitting
is guaranteed for 5 years from
the date of purchase.
This is in addition to your statutory rights.

Please keep these instructions for future reference.

 $\textbf{INSTALLER -} \ Please \ pass \ instruction \ manual \ onto \ the \ owner \ of \ the \ unit.$

